BER Performance of IR-UWB Signal Based WBANs with BPPM

Ekhlas K. Hamza^{#1}, Ruaa S. Majeed *2

^{1,2} Control and Systems Engineering Department, University of Technology, 52 Street, Baghdad, Iraq drekhlaskadhum@gmail.com

²ruaasalam33@yahoo.com

Abstract—The basic requirement of Wireless Body Area Network (WBAN) is to send physiological signals acquired from implantable or wearable sensor nodes to a remote location. Low-power consumption is required for WBANs since most medical sensor nodes are battery operated. Impulse Radio-Ultra Wideband (IR-UWB) is a suitable wireless technology for the use in WBAN applications due to its inherent properties such as low power consumption, high data arate capability, low complexity hardware implementation, and small form factor. In this paper, the sensor nodes use two mechanisms to ensure that the transmit power is managed effectively. Firstly, the maximum allowable Full Bandwidth (FBW) transmit power is evaluated. Secondly, the number of Pulse Per Bit (PPB) can be dynamically changed according to the Bit Error Rate (BER) required value by using Binary Pulse Position Modulation (BPPM) scheme. These mechanisms enable the sensor nodes to operate at optimum power consumption and dynamic BER while maintaining a reliable data communication link.

Keywords - BER, BPPM, IR-UWB, WBAN.

I. INTRODUCTION

WBAN is a networking concept that has evolved with the idea of monitoring vital signals from low power and miniaturized in-body or on-body sensors. In a WBAN, data collected from the sensor nodes are transferred to a remotenodevia a wirelessmedium, where the data is forwarded to a higherlayer application to be interpreted [1].

The human body is a medium that poses numerous wireless transmission challenges. Unlike air, the body is composed of varied components that are not predictable and will change as the patient ages, gains or loses weight, or even changes in posture. Recent works suggested that for wireless communication inside the human body, the tissue medium acts as a channel through which the information is sent as electromagnetic (EM) radio frequency (RF). So in WBAN, information is transmitted as electromagnetic (EM) radio frequency (RF) waves [2].

Medical sensors involved in WBAN communicationare battery operated. Hence, they shouldconsume low power. This paper presents IR-UWB as a suitable wireless technology to achieve highdata rates while keeping power consumption and form factors small. Thus, the unique capabilities and potential applications of IR-UWB system have alreadydrawn a huge interestover the world.

This paper studies the effects of varying the number of PPB in the performance of IR-UWB system. Such effects are evaluated in terms of the BER for a BPPM scheme, which is the most popular form of modulation used for IR-UWB signal. The dynamic PPB scheme ensures that sensor nodes always transmit data with acceptable BER value.

The paper is organized as follows: Section IIstudiesan IR-UWB communication system. Section III discusses a simple BPPM technique which is used as the modulation scheme for the IR-UWB transmission. Section IV describes the implemented network in the simulation. Section V describes the transmission power optimization and BER analysis for multiple PPB and shows the results. Finally, section VI concludes the paper.

II. OVERVIEW of IR-UWB SYSTEM

IR-UWB is a novel wireless short-range technology. According to FederalCommunications Commission (FCC), IR-UWB communications operate in 0–960 MHz and the 3.1–10.6 GHz bands. IR-UWB signals have a fractional bandwidth largerthan 0.2 or at least 500 MHz. Since IR-UWB systems use ultra-wide bandwidth, the transmission rate of IR-UWB systems can go up to 20 Mbps. In the same time, the emission powerofIR-UWB must be kept below –41.25 dBm/MHz. As a result, IR-UWB devices canenjoy a muchlongeroperating time with a battery. On the other hand, low power transmission of signal limits the communication range (usually 0.1–2 m) [3].

Outof the existingwirelessphysicallayer technologies, WirelessLocal Area Network (WLAN) standard is rarely used in WBAN applications because of its large power consumption. Zigbee, Bluetooth, and WLAN operate in the 2.4 GHz unlicensed Industrial, Scientific and Medical (ISM) band; hence create interference issues to each other. Medical Implant Communication Services (MICS)band can only be used for low data arate WBAN applications due to its limited bandwidth capabilities.

It can be concluded that the IR-UWB presents some unique benefits overotherwireless technologies in the designof WBAN sensornodesincluding the low power requirements, high data rate capability, small form factor, and uncomplicated circuit design. In terms ofinterference rejection, IR-UWB spectrumprovides a large bandwidth; hence, a sub-band of IR-UWB can be selected for a particular application such that the interference from other bands is minimized [4].

IR-UWB transmitter use simple short discrete pulses in order to transmit data. The IR-UWBpulse generation technique is shown in figure 1. IR-UWB pulses are generated by passing a squarewavesignaland its time-delayedversion through an XOR gate. Buffer with 3 v supply voltage issued to introduce delay level to the signal. The data bit generated by the microcontroller is modulated by the IR-UWB pulse stream using a BPPM before entering the Low Pass Filter (LPF). Employing LPF in order to filterout the 0–1 GHz section of the IR-UWB pulse spectrum. Thisportion of the spectrum is the highestpowercompared to restof the spectrum. Filtered spectrum is then shifted using a mixerand a Voltage ControlledOscillator (VCO) operating at 4 GHz. A band passfilter is used at the output of the mixer in order to contain the IR-UWB signals within the 3.5–4.5 GHz band. This technique offers the highestpower efficiency for an IR-UWB transmitter. An IR-UWB signal with a bandwidth of 1 GHz centered at 4 GHz, pulse width of 2 ns and Pulse Repetitive Frequency (PRF) of 100 MHz is shown in figure 2.PRF affects the number of spectral lines and their amplitudes.

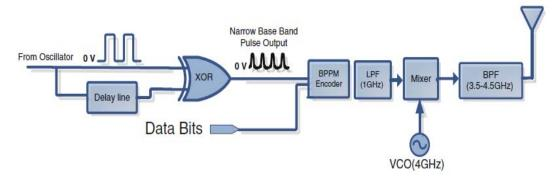


Fig. 1. IR-UWB pulse generation technique

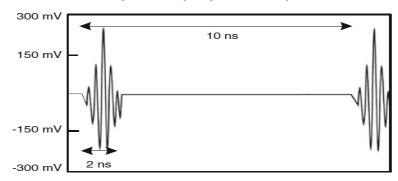


Fig. 2. IR-UWB pulse stream

III. IR-UWB PULSE POSITION MODULATION SCHEME

IR-UWB systems transmit short pulses to transmit data. Pulsed nature of IR-UWB transmitters enables the use of simplest modulation schemessuch as BPPM. BPPM scheme enables less complex hardware systems implementing IR-UWB communication systems and reduce the powerconsumption significantly. Also, it provides the best performance in terms of modulation efficiency and spectral performance. It is therefore more suitable forbattery operated WBAN applications.

BPPM scheme uses the position of a pulse in two time slots to represent the value of an information bit, i.e. presence of a pulse in the first time slotindicates a '1' and that in the second time slotindicates a '0'. In other words, a binary communication system can be established with a forward or backward shift of the pulse in time. When demodulating a BPPM signal, anIR-UWB receivercompares the energy of the received signal in the two-time slots. If the energy in the first time slot is larger thanthat in the second time slot, a '1' is received; otherwise, a '0' is received. As shown in figure 3. Thus, the keyparameter in pulseposition modulation is the time delay of each pulse [5]. Analytically, the signal can be represented as:

$$S_i(t) = p(t - \tau_i)... \tag{1}$$

Where p(t) is waveform at unmodulated nominal position, \(\ta i \) is time shift for ith modulation state [6].

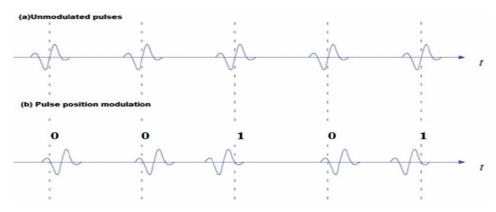


Fig. 3.(a) Unmodulated waves (b) BPPM modulated wave

SIMULATION MODELA WBAN used in the simulation is arranged such that the coordinator is placed at the center while the patients with the sensor nodes are placed around the coordinator preserving the Line-Of-Sight (LOS).

In this network, sensor nodes directly communicate with the coordinator using IR-UWB communication. Coordinator node acts as the centralcontrolling device of the proposed WBAN system. It is responsible for organizing and controlling the communication with multiple sensor nodes while maintaining an acceptable level of BER.

All the nodes are contained in a 10 m * 10 m (average hospital room area) MATLAB simulation environment. Each sensor node is placed at an averagedistance of 2 m from the coordinator node. Considering a realistichospital scenario, a maximum of five patients are assumed to enter the room during the simulation time. It should be noted that the BER increases significantly as the number of sensor nodes increases. In order to maintain an acceptable BER value, the maximum number of sensor nodes has to be limited to four for a single patient. Figure 4 depicts the simulated network topology.

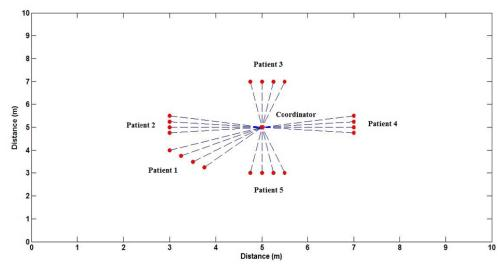


Fig. 4. Network topology

IV. TRANSMISSION POWER OPTIMIZATION

The transmit power consumption of sensor nodes used in the simulation is determined by two limiting factors. Firstly, the maximum allowable FBW transmit power, which depends on the duty cycle of the pulse transmission, determines the maximum limit of the energyper UWB pulse. Secondly, the number of PPB value determines the number of UWB pulses sentwithin the bit transmission, slot, which determines the energy consumption with in the transmission slot. However, these two factors are discussed in detailinthis section. Figure 5 depicts the use of 2 and 3 PPB schemes for sending data bits.

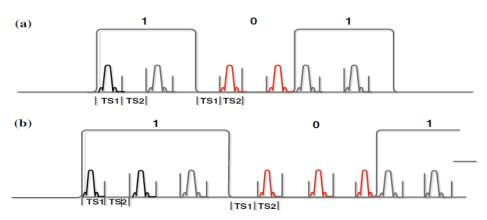


Fig. 5. Pulse train for '1' '0' '1' bit pattern using (a) Two PPB and (b) Three PPB in BPPM

A. Transmission PowerLimitations

According to the FCC regulations, an IR-UWB signal is a powerlimited by measuredFullBandwidth (FBW) peakpowerof 0 dBm (1 mW) andmeasuredaveragepowerdensityof -41.25 dBm/MHz (75 nW/MHz) [7]. The measurement of the average and peak power can be calculated easily using a spectrum analyzer in practice. For the average power measurement, the resolution bandwidth is 1 MHz with an integration time of 1 ms. A resolution bandwidth of between 1 and 50 MHz can be used for the measurement of the peak power. The peak limit is dependent on the resolution bandwidth and varies according to [8]:

Peak power =
$$20 \log \left(\frac{\text{resolution bandwidth}}{50} \right)$$
 dBm ... (2)

These measuredpower limitations can be converted to maximum allowable FBW transmitpower limits using (3) [9]:

$$Ppeak \le 7.5 \times 10^{-8} \left(\frac{Bp}{R}\right)^2 \times \frac{1}{\delta} \qquad W... \tag{3}$$

Where Ppeak is the actual maximum transmitpower of the IR-UWB signal, Bp= $1/\tau$, τ is the pulse width, R is the PRF and δ is the duty cycle of pulse transmission; slot based on a measurementduration of 1 ms. For the simulated system, a pulsewidth of 2 ns is used. Hence Bpin (3) is equal to 0.5 GHz for the IR-UWB signals used in the simulations. Figure 6 shows the variation of maximum allowable FBW transmitpowervalues with the duty cycle (δ) for a sensor node that generates IR-UWB signals with a PRF of 100 MHz and a pulse width of 2 ns. According to figure 6, the duty cycle of the IR-UWB signal should be kept within 10% in order to transmit at a maximum allowable power of 0.0186 mW(-17.3 dBm), which complies with the FCC limitations.

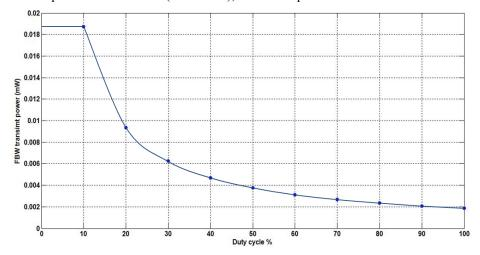


Fig. 6. Variation of FBW peakpowerwith duty cycle

B. BER Analysis of Multiple PPB Scheme

BER stands for bit error rate. It is the numberofbiterrorsdivided by the total numberof bits itransmitted during a studied time interval. It is usually used as a performancemeasurement in digital communications. The bit errors in a WBAN environmentmainlyoccur due to multipath interference and random fading of the IR-UWB signal that originates from reflection from various surfaces and differentabsorption characteristics of objects, such as various body surfaces and indoorequipment [10].

Since the powerrequired to transmit a databit is equal to the summation of the power of a number of pulsessent to represent that data bit, a considerable powers aving can be achieved if the allocation of the number of PPB can be dynamically changed according to the BER required value at the receiver end.

Assume that two identical sets ofdata are transmitted using the same transmitpower and same separation distance in a realistic WBAN environment that is susceptible to multipath interference and random fading with onedata set stransmitted using a higher PPB valueand the otherwith a lower PPB value. The transmit signal with higher PPB transmission results in a lower BER than a lower PPB transmission for the same separation distance in a realistic environment with fading and multipath interference.

Probability of error for single pulse detection of the receiver with BPPM modulationscheme can be derived from[11]:

$$Pe = Q\left(\sqrt{\frac{(Ep/No)^2}{2(Ep/No+Ts B)}}\right)...$$
(4)

Where Pe is the probability of error, B is the signal bandwidth of 1 GHz, Ts is the integration period which is equal to the pulsewidth of 2 ns for the simulation, Ep is the received signal energy during the 2 ns integration period and Q represents the Q function.

When multiple PPB is sent, it is assumed that a bit is erroneous when more than halfthe pulses sent per that bit are erroneous. If N pulses are sent per bit, probability that a bit being erroneous can be obtained by:

Pebit =
$$1 - \sum_{i=1}^{\left|\frac{N}{2}\right|} {N \choose i} p^{i} (1-p)^{N-i} \dots$$
 (5)

Where p=Pe, $\binom{N}{i} = \frac{N!}{i! \, (N-i)!}$ and $\left\lfloor \frac{N}{2} \right\rfloor$ is the inferior integerpart of $\frac{N}{2}$. Modulation curves showing BER for different number of PPB are obtained based on (5) and presented in figure 7. It should be noted that the BER is plotted against pulse Ep/N0 in this figure. Bitenergy can be obtained by the summation of pulse energies hat represent the bit. The results in figure 7 show that for the same Ep/N0, sending more number of PPB results in lower BER.

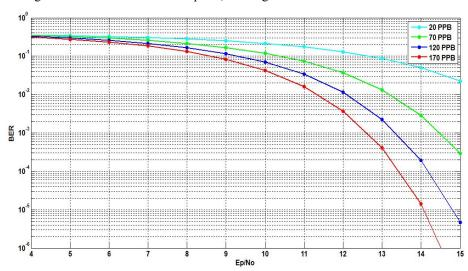


Fig. 7.BER versus pulse Ep/No (dB) curvesfordifferentnumber of PPB

From the above result, we can conclude that the number of PPB can be dynamically changed in order to control the BER value. For best system performance, the optimum BER value is 10^{-4} for all sensor nodes, because a good throughput can be obtained with this value.

VI. CONCLUSION

In this paper, the performance of IR-UWB system based WBAN was studied. A simple BPPM technique is used as the modulationscheme for the IR-UWB transmission. The FBW transmit power and PPB mechanisms are analyzed. Thesemechanisms lead to dynamic BER and power control at the sensor nodes, which helps to improve the reliability of communication and power efficiency of sensor nodes underdynamic channel conditions. It can be concluded that the duty cycle of the IR-UWB signal should be kept within 10% in order to transmit at a maximum allowable power of 0.0186 mW. Furthermore, when sending more number of PPB results in lower BER.

REFERENCES

- [1] M.R. Yuce, T.N. Dissanayake, et al."Wideband technology for medical detection and monitoring, recent advances in biomedicalengineering".Ed. by G.R Naik, ISBN: 978-953-307-004-9, InTech. 2009.
- [2] Shahriyar, M. F. Bari, et al. "Intelligent mobile health monitoring system (IMHMS)". International Conference on ElectronicHealthcare, Springer. 2009.
- [3] Broustis, S. V. Krishnamurthy, et al. "Multiband media access control in impulse-based UWB ad hoc networks". IEEE transactionsonmobile computing 6(4), 2007.
- [4] H. Hongwei, X. Youzhi, et al. "Coexistence issues of 2.4ghz sensor networks with other rf devices at home".International Conference on Sensor Technologies and Applications, pp. 200–205. 2009.
- [5] X. Cao, G. Huang, et al. "Indoor UWB Communication System". Electrical and Computer Engineering. 2014.
- [6] Banstola, R. Bera, et al. "Review and Design of UWB Transmitter and Receiver". International Journal of Computer Applications69(13), 2013.
- [7] FCC 02-48 (First Report and Order), 2002.
- [8] Chee Keong, Terence SP See, et al. "An ultra-wideband wireless body area network: evaluation in static anddynamic channel conditions". Sensors and Actuators A: Physical 180: 137-147. 2012.
- [9] R.J. Fontana, E.A. Richley. "Observations on low data rate, short pulse UWB systems". IEEE international conference on ultrawideband, pp. 334–338, 2007.
- [10] Chen, Lingxiu. "An enhanced pulse position modulation (PPM) in ultra-wideband (UWB) systems." M.Sc. thesis, University of Northern Iowa, United States, 2014.
- [11] Dubouloz, B. Denis, et al. "Performance analysis of LDR UWB non-coherent receivers in multipath environments". Ultra-Wideband, 2005. ICU 2005. 2005 IEEE International Conference on, IEEE. 2005.

DOI: 10.21817/ijet/2017/v9i6/170906048 Vol 9 No 6 Dec 2017-Jan 2018 4146